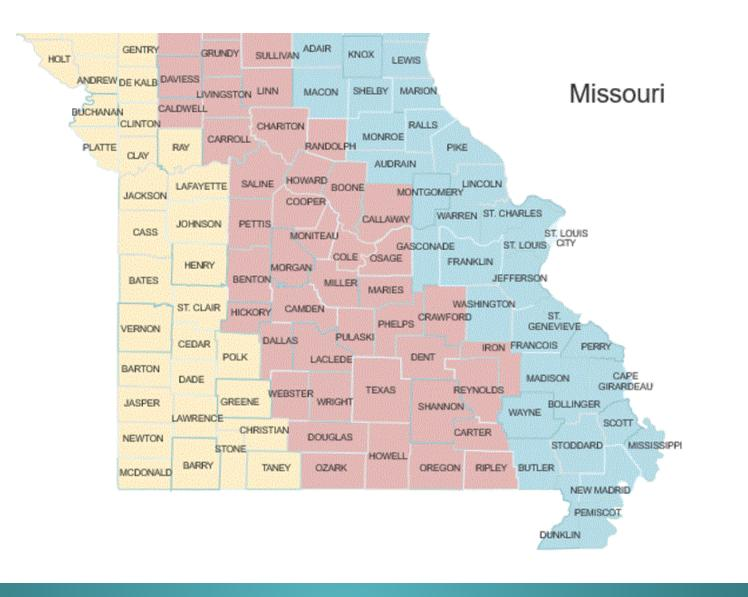


2021 VISION SURVEY RESULTS

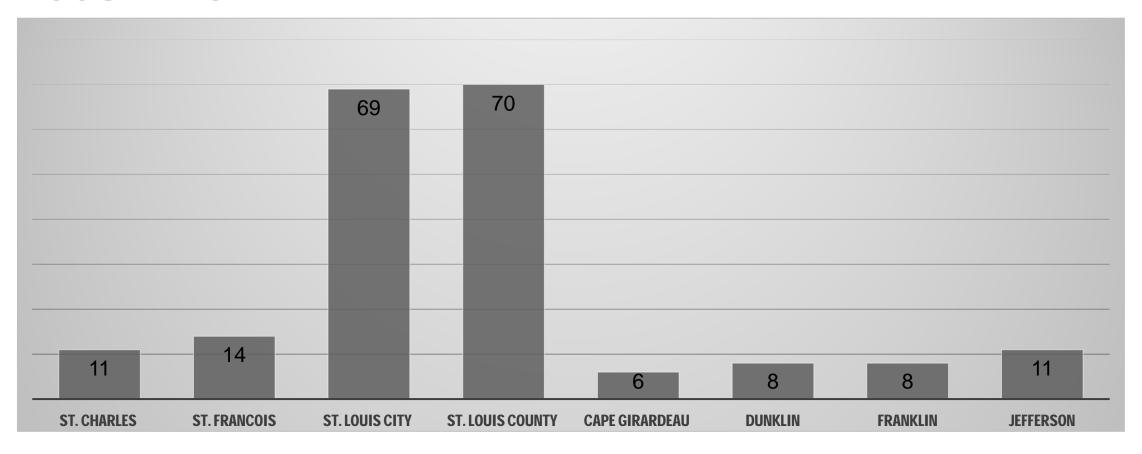
EASTERN REGIONAL COLLABORATION MEETING JUNE 18, 2021



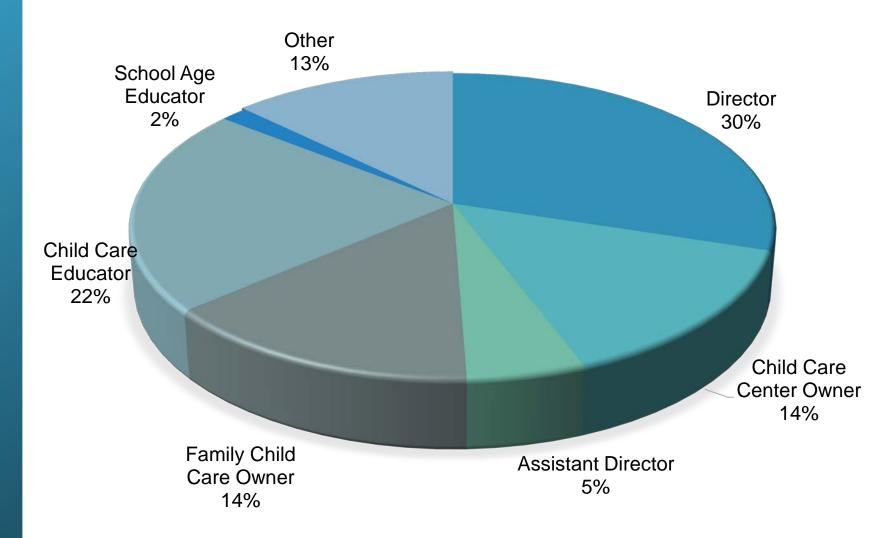
DISTRIBUTION OF SURVEYS



COUNTIES



I AM A:



I WORK IN A:

- CHILD CARE CENTER
 - 70% OF RESPONDENTS
- GROUP HOME
 - 7% OF RESPONDENTS
- SCHOOL AGE & BEFORE/AFTER SCHOOL PROGRAM
 - 8% OF RESPONDENTS
- FAMILY CHILD CARE HOME
 - 15% OF RESPONDENTS

I WORK WITH THE FOLLOWING AGE GROUPS



- **0 12** mo. **54%**
- ○13 24 mo. 59%
- 25 36 mo. 65%
- 37 mo. 5 yrs. 85%
- K 12 yrs. 39%
- Elementary 22%
- Middle School 8%
- High School 4%

0 - 5 yrs. - 19% 6 - 10 yrs. - 11% 11 - 15 yrs. - 12% 16 - 20 yrs. - 9% 20+ yrs. - 47%

I HAVE BEEN A CHILD CARE AND EARLY LEARNING PROFESSIONAL FOR:

I HAVE BEEN A SCHOOL AGE PROFESSIONAL FOR:

0-5 yrs. - 15%

6-10 yrs. - 8%

11-15 yrs. - 8%

16-20 yrs. - 6%

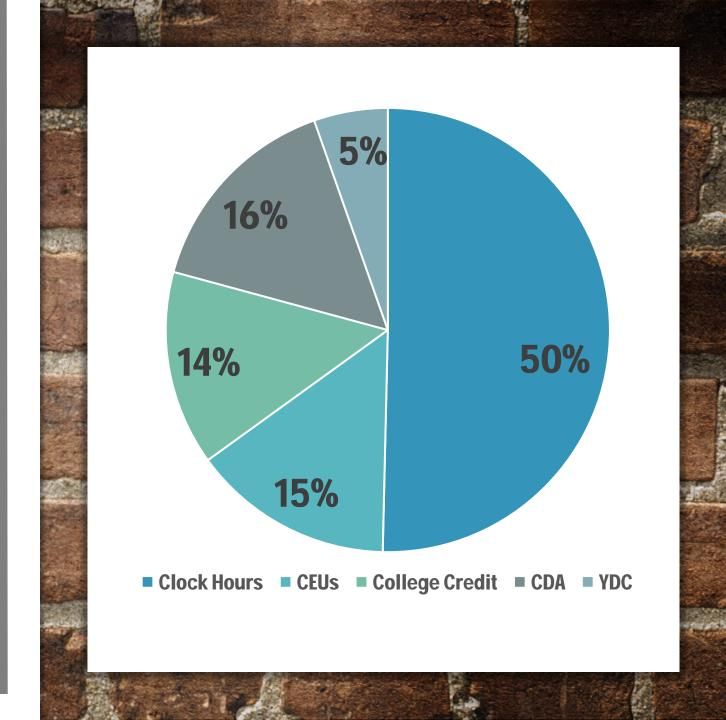
20+ yrs. - 24%



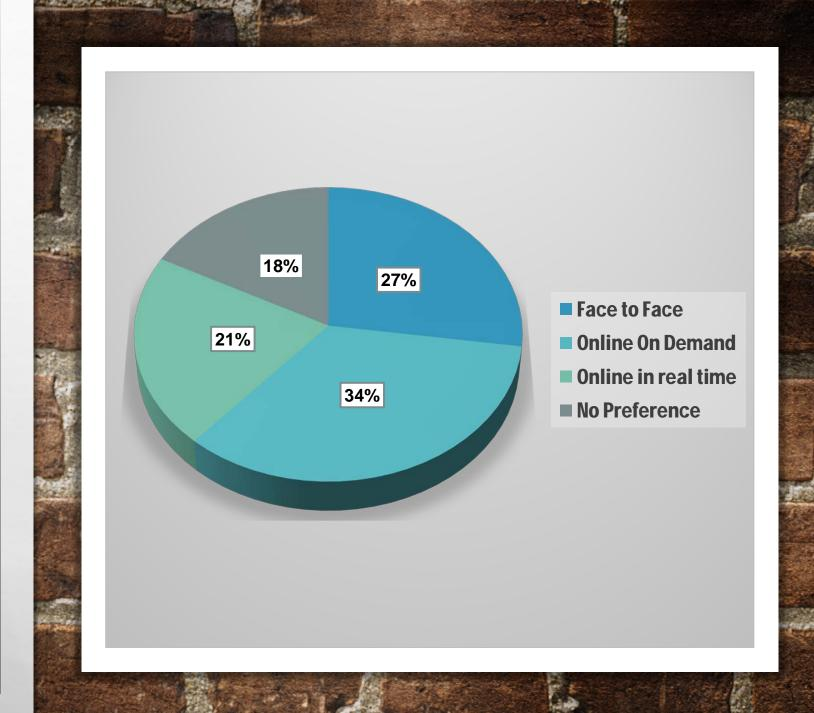
MY HIGHEST LEVEL OF EDUCATION IS:

- New to the field with little or no specialized training in Early Childhood Education 0%
- High school diploma/GED 17%
- Child Development Associate (CDA) Credential or some college 17%
- Youth Development Credential (YDC) or some college
 2%
- Associate degree in Early Childhood Education or closely related field 15%
- Bachelor's degree in Early childhood Education or closely related field 25%
- Graduate degree in Early Childhood Education or closely related field 12%

I AM LOOKING FOR THESE TYPES OF TRAINING:



I PREFER TAKING TRAINING:



I PREFER PROFESSIONAL DEVELOPMENT OFFERED IN:

99% OF RESPONDENTS PREFER PROFESSIONAL DEVELOPMENT TO BE DELIVERED IN ENGLISH

I PREFER TO **ATTEND CHILD CARE** TRAINING IN **THESE** COUNTIES

St. Louis County

St. Louis City

St. Charles

St. Francois

Jefferson

Dunklin & Cape Girardeau

I PREFER TO ATTEND SCHOOL AGE TRAINING IN THESE COUNTIES

St. Louis County

St. Louis City

St. Charles

Jefferson

Cape Girardeau & St. Francois

I AM WILLING TO TRAVEL THIS FAR (MILES) TO ATTEND TRAINING:

33% of respondents are willing to travel up to 6-15 miles

28% of respondents are willing to travel 16-25 miles

PREFERRED MONTHS TO ATTEND TRAININGS:

March

October

September

April

I PREFER ATTENDING FACE TO FACE TRAINING AND ONLINE IN REAL TIME TRAINING ON:

Evenings 6pm-9pm

- Monday
- Tuesday
- Wednesday
- Thursday

Mornings 8am-12pm

Saturday

MY PREFERRED NUMBER OF PARTICIPANTS PER FACE TO FACE TRAINING IS:

5-15 preferred by 55% for respondents

MY PREFERRED NUMBER OF PARTICIPANTS PER ONLINE IN REAL TIME TRAINING IS:

5-10 preferred by 36% of respondents

WHEN CHOOSING TRAINING, I CHOOSE BASED ON:

Training Topic

Delivery Method

Distance from home or work

I WOULD LIKE MORE TRAINING TOPICS OFFERED IN THE FOLLOWING SETTINGS

Preschool

Toddler

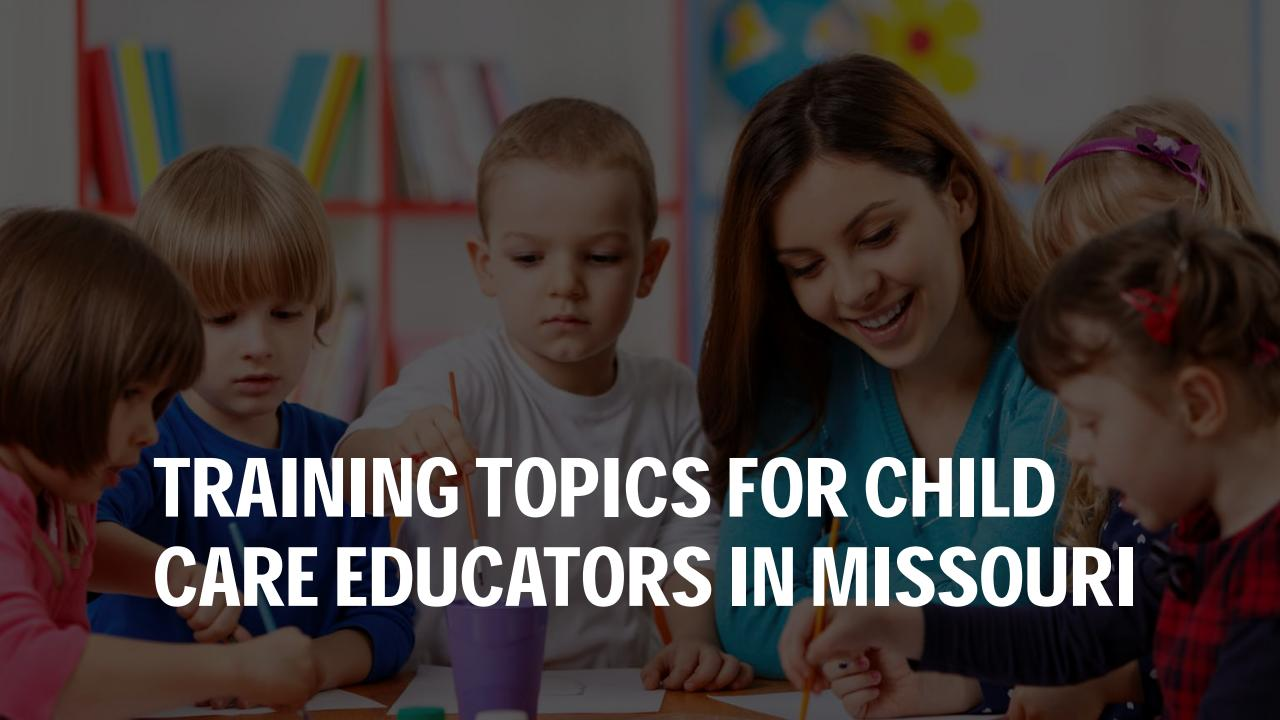
Infant

I PREFER
TRAINING
FOLLOW UP
THROUGH:

Email: 68%

Text: 20%

Call: 5%



CHILD AND YOUTH GROWTH AND DEVELOPMENT

Social Development: 59%

Emotional Development: 58%

Temperament: 53%

LEARNING ENVIRONMENT AND CURRICULUM

New Ideas for Learning Activities 61%

Science/Discovery Centers 45%

The Great
Outdoors/Play 43%

OBSERVATION AND ASSESSMENT

- 1. MEASURING CHILDREN'S PROGRESS: 55%
- 2. LEARNING ABOUT CHILDREN AS INDIVIDUALS: 50%
- 3. KEEPING RECORDS ON CHILDREN: 42%

FAMILIES AND COMMUNITIES

- 1.HOW TO WORK WITH FAMILIES: 51%
- 2.COMMUNITY RESOURCES: 43%
- 3.PLANNING FAMILY ENGAGEMENT ACTIVITIES: 42%

alleviating Stressesdiagnosed relations treating complication-sine of century disorders distribution, neurons anxiety disorders emotional problems atypical interest the century of the ce

HEALTH AND SAFETY

- 1. CHILDREN'S MENTAL HEALTH: 56%
- 2. CHILDREN'S HEALTH ISSUES: 47%
- **3.**FIRST AID/CPR: 42%

INTERACTIONS WITH CHILDREN AND YOUTH

Discipline, Behavior & Guidance: 63%

Dealing with Emotion: 53%

Dealing with Trauma: 41%

PROGRAM PLANNING AND DEVELOPMENT

Staff & Program Evaluation: 41%

Employee Engagement/Positive Work Culture: 38%

Grant Writing: 37%

PROFESSIONAL DEVELOPMENT AND LEADERSHIP

Stress Management for Caregivers: 55%

Professionalism: 45%

Effective Communication: 42%

WELLNESS AND PREVENTION

Staff Health and Wellness: 49%

Physical Activity in Early Childhood: 49%

Child Nutrition: 46%

THANK YOU!

JONNI MCCASLIN

DIRECTOR OF TRAINING, CHILD CARE AWARE® OF MISSOURI

JONNI@MO.CHILDCAREAWARE.ORG